For the Health of Texas



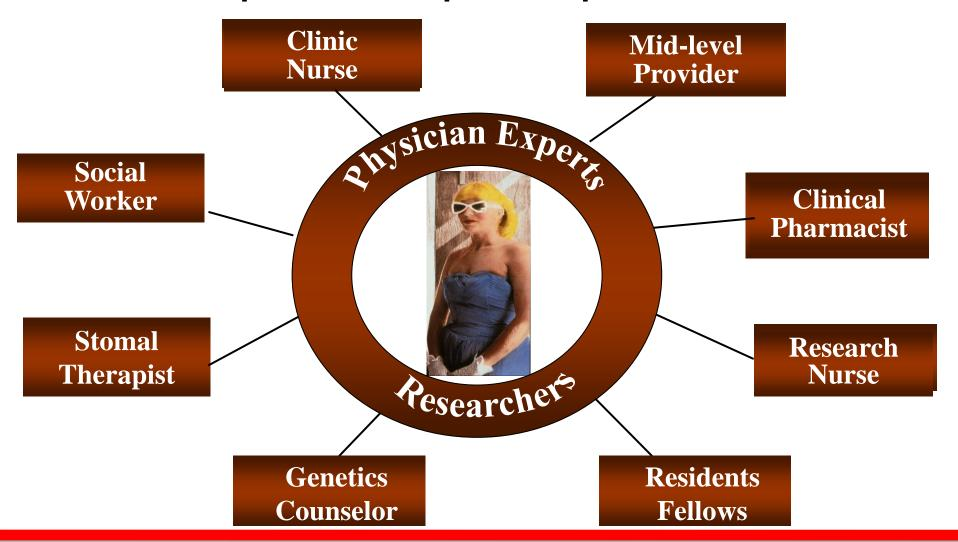
New Delivery Models and Future Workforce Needs

February 28, 2011



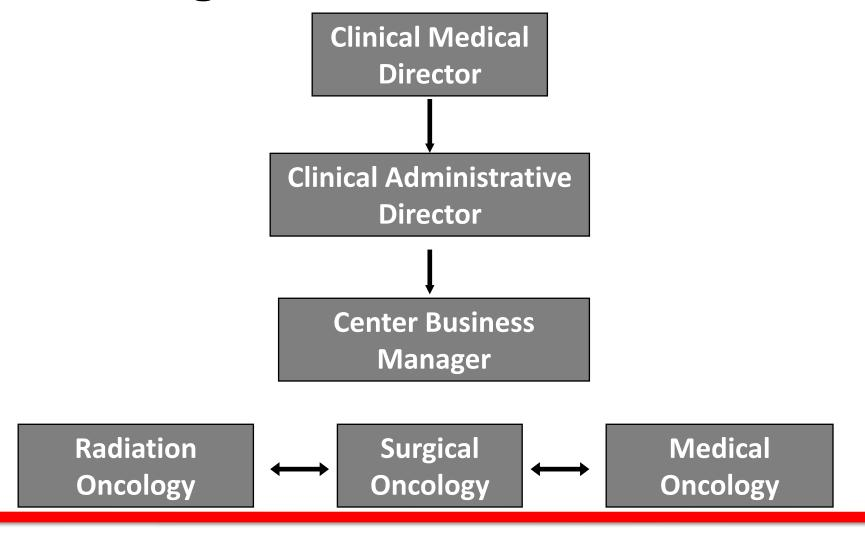


Multidisciplinary Care Complex Care requires Expanded Team



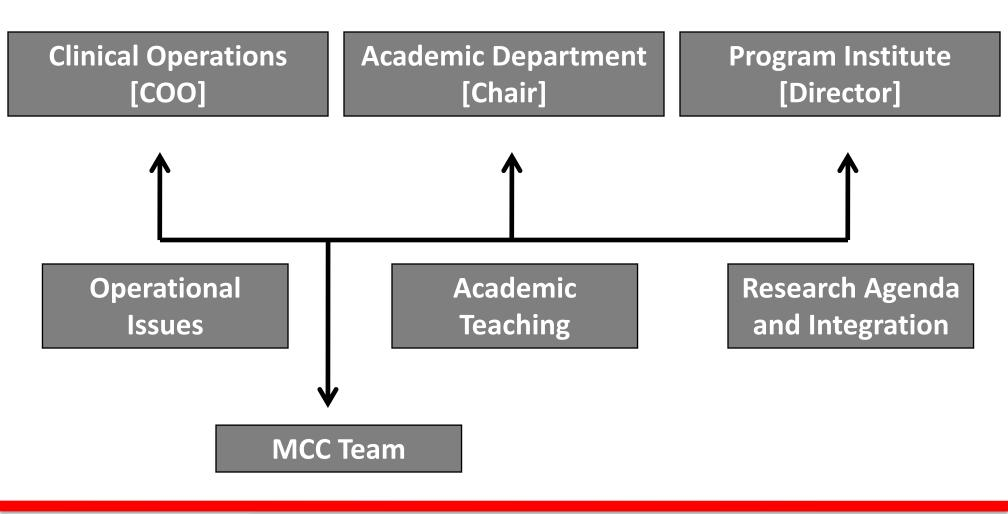


Multidisciplinary Care Centers Organizational Structure





Multidisciplinary Care Centers Organizational Structure





	H&N	Esoph	Breast	Gyn	Sarcoma	Lung	ColoRect
Tier 1 - Surv	2,5 yr surv	2 yr surv	5, 10 yr DFS	2, 5 yr surv	5, 10 yr DFS	1,2 yr surv	2,5 yr surv
Pt -centered	Swallowing, speaking	Swallowing, weight	Cosmesis, hormonal	Bladder and bowel fn	limb fn, arthritis, amputation	Pulm fn	Bladder and bowel fn Stoma rate
Tier 2 – Disutilities	Time to complete RX System thruput Complication s of care	Time to complete RX System thruput Complications of care	Time to complete RX System thruput Complications of care	Time to complete RX System thruput Complications of care	Time to complete RX System thruput Complications of care	Time to complete RX System thruput Complications of care	Time to complete RX System thruput Complications of care
Tier 3 - Sustainability and long term complications	Secondary cancers (lung or upper resp) RX toxicities	Secondary cancers (upper GI) RX toxicities	Secondary cancers (arm sarcoma) RX toxicities	Secondary cancers RX toxicities	Secondary cancers RX toxicities	Secondary cancers (lung or upper resp) RX toxicities	Secondary cancers (GI) RX toxicities

Demonstrating Value for Cancers



