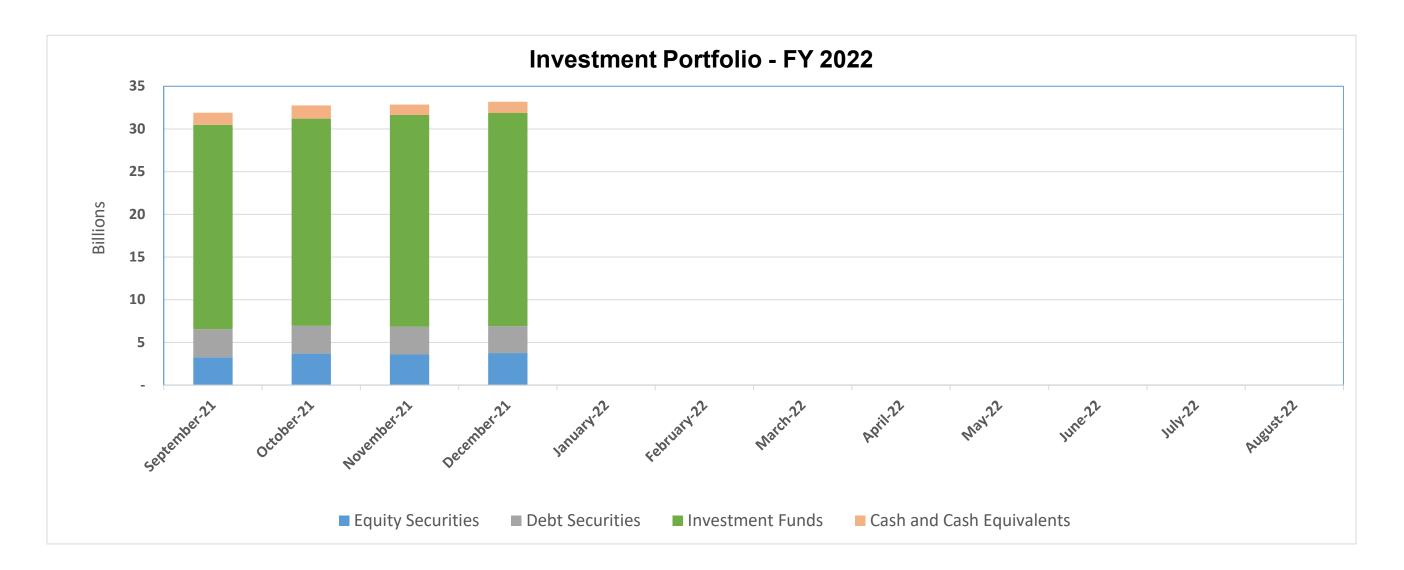
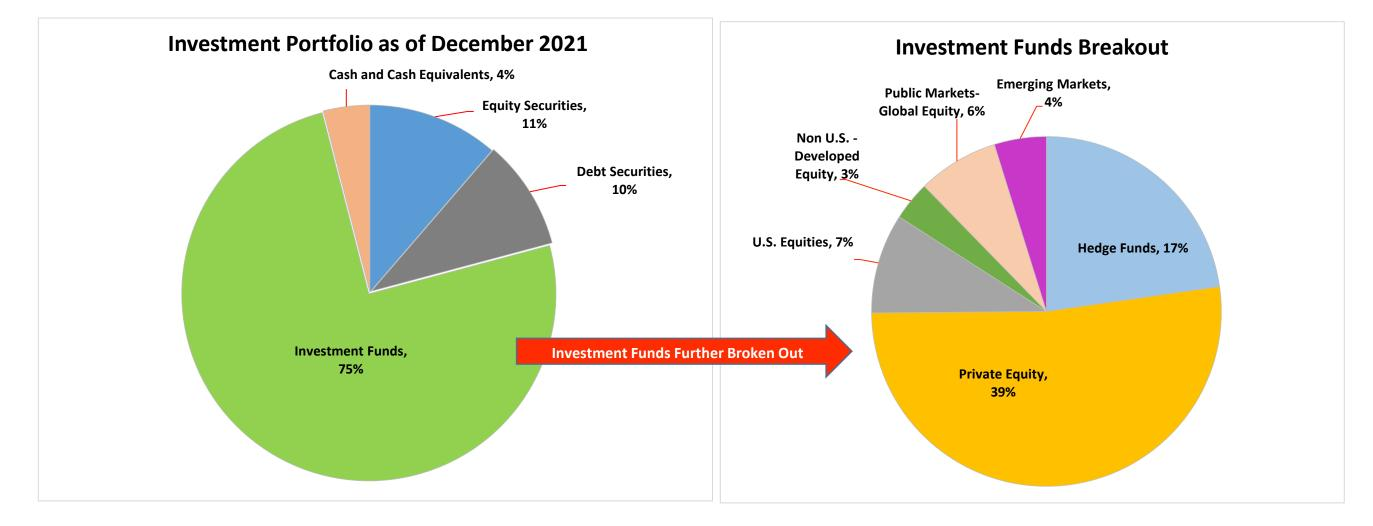

PUF Executive Summary of Investments

For the Period Ending December 31, 2021







PERMANENT UNIVERSITY FUND SUMMARY OF INVESTMENTS

12/31/2021

CONSOLIDATED COST	%	CONSOLIDATED	%
		VALUE	
1,434,483,303,05	5.40%	1,746,653,075	5.25%
	6.35%		5.92%
35,063,902.39	0.13%	34,158,913	0.10%
3,155,241,343.02	11.88%	3,750,171,461	11.27%
2,590,622.00	0.01%	2,670,750	0.01%
32,068,251.96	0.12%	40,660,270	0.12%
34,658,873.96	0.13%	43,331,019	0.13%
			4.75%
			2.62%
			2.06%
		· · ·	0.02%
3,188,298,974.79	12.01%	3,144,336,720	9.45%
2,452,178.50	0.01%	5,676,434	0.02%
-	0.00%	-	0.00%
4,561,300,971.60	17.19%	5,662,815,597	17.02%
10,065,265,666.71	37.92%	12,987,022,275	39.03%
1,418,499,893.16	5.34%	2,282,768,527	6.86%
622,376,681.25	2.34%	896,831,578	2.70%
1,193,698,280.29	4.50%	1,860,897,672	5.59%
869,745,829.74	3.28%	1,181,125,204	3.55%
93,818,199.05	0.35%	94,288,569	0.28%
-	0.00%	-	0.00%
-		-	0.00%
-		-	0.00%
18,824,705,521.80	70.92%	24,965,749,422	75.03%
	0.00%	-	0.00%
1,329,440,713.25 ⁽¹⁾	5.03%	1,329,798,613 (1)	3.99%
26,534,797,605.32	99.98%	33,239,063,670	99.89%
13,853,392.80			
-			
		-	
		· · · · · · · · · · · · · · · · · · ·	
(0,702,072.70)			
- (776 119 15)		· · · · · · · · · · · · · · · · · · ·	
(19,613,138.82)		(19,613,139)	
(10,010,100.02)			0 1 1 0/
6,209,761.97	0.02%	36,533,204	0.11%
	$\begin{array}{c} 3,155,241,343.02 \\ 2,590,622.00 \\ 32,068,251.96 \\ 34,658,873.96 \\ \hline \\ 1,576,679,626.82 \\ 929,722,691.54 \\ 676,699,891.51 \\ 5,196,764.92 \\ 3,188,298,974.79 \\ \hline \\ 2,452,178.50 \\ \hline \\ \hline \\ 2,452,178.50 \\ \hline \\ \hline \\ 4,561,300,971.60 \\ 10,065,265,666.71 \\ 1,418,499,893.16 \\ 622,376,681.25 \\ 1,193,698,280.29 \\ 869,745,829.74 \\ 93,818,199.05 \\ \hline \\ \hline \\ 1,329,440,713.25 \\ \hline \\ 18,824,705,521.80 \\ \hline \\ \hline \\ 13,757,657.53 \\ 249,751,733.60 \\ 21,057,166.57 \\ 8,734,692.43 \\ 883,53 \\ 0.00 \\ (70,433,742.36) \\ (759,141.90) \\ (9,492,642.40) \\ \hline \\ \hline \\ (776,119.15) \\ (254,199,219.77) \\ \hline \end{array}$	$\begin{array}{c ccccccccccccccccccccccccccccccccccc$	$\begin{array}{c c c c c c c c c c c c c c c c c c c $

Total Return (net of fees) (unannualized)

0.94%

(1) Cash & Equivalents includes amounts allocated to various investment managers in the Fund and is considered for asset allocation purposes to be invested in the asset class for which a manager invests (equity, fixed income).

Note: Values do not include cash collateral for securities on loan and offsetting liability nor PUF Land Grants managed by the University Lands Office with a value of \$8,794,981,790 at 8/31/2021.