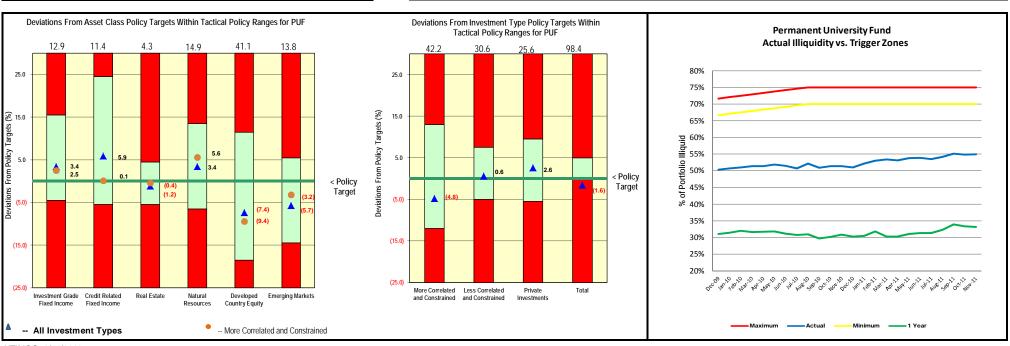
I. PERMANENT UNIVERSITY FUND Investment Reports for Periods Ended November 30, 2011

Prepared in accordance with Texas Education Code Sec. 51.0032

	Sum	mary of Cap	ital	Flows	
(\$ millions)		al Year Ended Just 31, 2011		Quarter Ended ovember 30, 2011	 scal Year to Date vember 30, 2011
Beginning Net Assets	\$	10,725	\$	12,688	\$ 12,688
PUF Lands Receipts		896		444	444
Investment Return (Net of Expenses)		1,573		(342)	(342)
Distributions to AUF		(506)		(400)	(400)
Ending Net Assets	\$	12,688	\$	12,390	\$ 12,390

	Ret	urns		Value Added					
	Portfolio	Portfolio Policy From Asset Benchmark Allocation		From Security Selection	Total				
More Correlated and Constrained:									
Investment Grade	-2.18%	-2.74%	0.01%	0.03%	0.04%				
Credit-Related	-2.47%	-1.79%	0.00%	0.00%	0.00%				
Real Estate	-6.71%	-6.97%	0.00%	0.01%	0.01%				
Natural Resources	-5.65%	-6.24%	-0.23%	0.03%	-0.20%				
Developed Country	-1.42%	-1.65%	-0.03%	-0.02%	-0.05%				
Emerging Markets	-8.44%	-9.71%	0.19%	0.10%	0.29%				
Total More Correlated and Constrained	-4.20%	-4.67%	-0.06%	0.15%	0.09%				
Less Correlated and Constrained	-0.60%	-1.83%	0.12%	0.26%	0.38%				
Private Investments	-2.06%	4.23%	-0.22%	-1.28%	-1.50%				
Total	-2.63%	-1.60%	-0.16%	-0.87%	-1.03%				



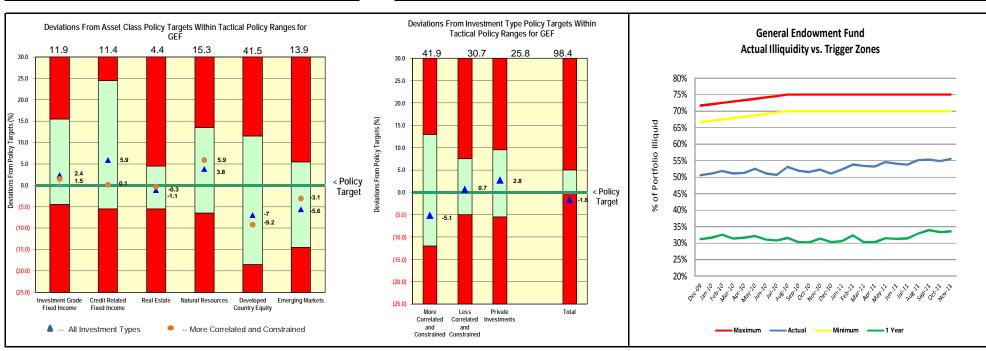
UTIMCO 1/10/2012

II. GENERAL ENDOWMENT FUND Investment Reports for Periods Ended November 30, 2011

Prepared in accordance with Texas Education Code Sec. 51.0032

Summary of Capital Flows												
(\$ millions)		Year Ended ust 31, 2011		arter Ended ember 30, 2011		cal Year to Date rember 30, 2011						
Beginning Net Assets	\$	6,035	\$	7,049	\$	7,049						
Contributions		432		36		36						
Withdrawals		(12)		(4)		(4)						
Distributions		(327)		(85)		(85)						
Investment Return (Net of Expenses)		921		(189)		(189)						
Ending Net Assets	\$	7,049	\$	6,807	\$	6,807						

	Fiscal Year to Date									
	Ret	urns								
	Portfolio	Portfolio		From Security Selection	Total					
More Correlated and Constrained:	-									
Investment Grade	-2.12%	-2.74%	0.00%	0.03%	0.03%					
Credit-Related	-2.47%	-1.79%	0.00%	0.00%	0.00%					
Real Estate	-6.68%	-6.97%	0.00%	0.00%	0.00%					
Natural Resources	-5.69%	-6.24%	-0.24%	0.01%	-0.23%					
Developed Country	-1.39%	-1.65%	-0.01%	0.00%	-0.01%					
Emerging Markets	-8.46%	-9.71%	0.18%	0.12%	0.30%					
Total More Correlated and Constrained	-4.30%	-4.67%	-0.07%	0.16%	0.09%					
Less Correlated and Constrained	-0.60%	-1.83%	0.10%	0.26%	0.36%					
Private Investments	-2.06%	4.23%	-0.23%	-1.28%	-1.51%					
Total	-2.66%	-1.60%	-0.20%	-0.86%	-1.06%					



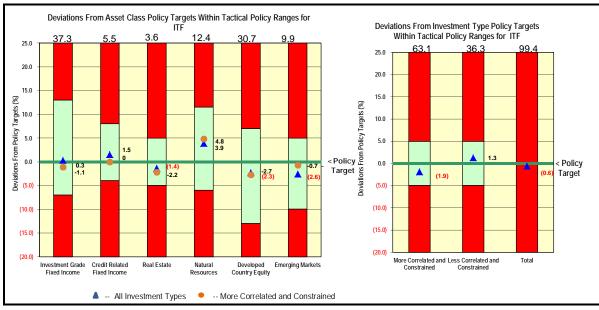
UTIMCO 12/30/2011

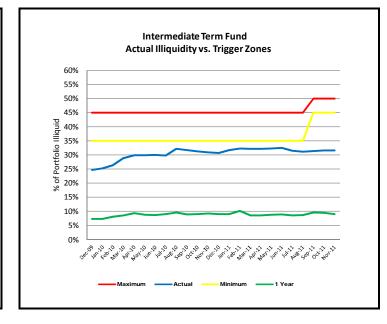
III. INTERMEDIATE TERM FUND Investment Reports for Periods Ended November 30, 2011

Prepared in accordance with Texas Education Code Sec. 51.0032

Summary of Capital Flows												
(\$ millions)		Year Ended		uarter Ended ember 30, 2011		al Year to Date						
Beginning Net Assets	\$	4,156	\$	4,662	\$	4,662						
Contributions		328		166		166						
Withdrawals		(168)		(49)		(49)						
Distributions		(139)		(35)		(35)						
Investment Return (Net of Expenses)		485		(113)		(113)						
Ending Net Assets	\$	4,662	\$	4,631	\$	4,631						

			Fiscal Year to Date					
	Ret	urns	_	Value Added				
	Portfolio	PORTIONO		From Security Selection	Total			
More Correlated and Constrained:								
Investment Grade	-1.31%	-2.74%	0.00%	0.50%	0.50%			
Credit-Related	0.00%	-1.79%	0.00%	0.00%	0.00%			
Real Estate	-7.48%	-6.97%	0.08%	-0.04%	0.04%			
Natural Resources	-6.15%	-6.24%	-0.22%	0.00%	-0.22%			
Developed Country	-1.70%	-1.65%	-0.03%	-0.03%	-0.06%			
Emerging Markets	-8.60%	-9.71%	0.00%	0.06%	0.06%			
Total More Correlated and Constrained	-3.33%	-3.85%	-0.17%	0.49%	0.32%			
Less Correlated and Constrained	-0.58%	-1.83%	0.09%	0.29%	0.38%			
Private Investments	0.00%	0.00%	0.00%	0.00%	0.00%			
Total	-2.40%	-3.10%	-0.08%	0.78%	0.70%			





UTIMCO 12/30/2011

IV. SEPARATELY INVESTED ASSETS

Summary Investment Report at November 30, 2011

Report prepared in accordance with Texas Education Code Sec. 51.0032

		(\$ thousands) FUND TYPE														
	CURRENT PURPOSE ENDOWMEI DESIGNATED RESTRICTED SIMILAR FU			ANNUITY & LIFE INCOME FUNDS AGENCY FUNDS				TOTAL EXC		OPERATING FUNDS (DEBT PROCEEDS AND (SHORT TERM FUND)		TOTAL				
ASSET TYPES																
Cash & Equivalents:	BOOK	MARKET	BOOK	MARKET	BOOK	MARKET	BOOK	MARKET	BOOK	MARKET	BOOK	MARKET	BOOK	MARKET	BOOK	MARKET
Beginning value 08/31/11	-	-	2,614	2,614	43,737	43,737	1,412	1,412	4,938	4,938	52,701	52,701	2,122,476	2,122,476	2,175,177	2,175,177
Increase/(Decrease)	-		1,744	1,744	(6,311)	(6,311)	(387)	(387)	(3,634)	(3,634)	(8,588)	(8,588)	(254,183)	(254,183)	(262,771)	(262,771)
Ending value 11/30/11	-	-	4,358	4,358	37,426	37,426	1,025	1,025	1,304	1,304	44,113	44,113	1,868,293	1,868,293	1,912,406	1,912,406
Debt Securities:																
Beginning value 08/31/11	-	-	101	101	11,688	12,707	11,836	12,362	-	-	23,625	25,170	49,841	49,783	73,466	74,953
Increase/(Decrease)	-				(270)	(377)	14	(164)	-	-	(256)	(541)		(79)	(256)	(620)
Ending value 11/30/11	-	-	101	101	11,418	12,330	11,850	12,198	-	-	23,369	24,629	49,841	49,704	73,210	74,333
Equity Securities:																
Beginning value 08/31/11	147	2,719	432	408	29,574	30,155	12,733	12,261	-	-	42,886	45,543	-	-	42,886	45,543
Increase/(Decrease)	313	22	1,185	1,198	239	831	84	(472)	-	-	1,821	1,579			1,821	1,579
Ending value 11/30/11	460	2,741	1,617	1,606	29,813	30,986	12,817	11,789	-	-	44,707	47,122	-	-	44,707	47,122
Other:																
Beginning value 08/31/11	-	-	3,453	3,453	11	11	419	139	1,189	1,189	5,072	4,792	-	-	5,072	4,792
Increase/(Decrease)	-	-	(3,372)	(3,372)	(4)	(4)	-	-	2,231	2,231	(1,145)	(1,145)	-	-	(1,145)	(1,145)
Ending value 11/30/11	-	-	81	81	7	7	419	139	3,420	3,420	3,927	3,647	-	-	3,927	3,647
Total Assets:																
Beginning value 08/31/11	147	2,719	6,600	6,576	85,010	86,610	26,400	26,174	6,127	6,127	124,284	128,206	2,172,317	2,172,259	2,296,601	2,300,465
Increase/(Decrease)	313	22	(443)	(430)	(6,346)	(5,861)	(289)	(1,023)	(1,403)	(1,403)	(8,168)	(8,695)	(254,183)	(254,262)	(262,351)	(262,957)
Ending value 11/30/11	460	2,741	6,157	6,146	78,664	80,749	26,111	25,151	4,724	4,724	116,116	119,511	1,918,134	1,917,997	2,034,250	2,037,508

Details of individual assets by account furnished upon request.

UTIMCO 12/27/2011